- About the AP-601 —

The **AP-601** Replacement Foot fits 400 f/2.8 IS III Canon lenses and serves three main purposes:

- 1. Added Stiffness over the factory tripod mounting foot connected to a lens plate, reducing flex and vibration.
- 2. Functions as the Arca-Swiss style quick-release plate for your lens.
- 3. Creates a more ideal geometry for using your lens on the Wimberley Sidemount Head and Sidekick, allowing the lens to balance optimally.

Wimberley lens plates are compatible with Arca-Swiss style quick-release clamps such as those made by Wimberley, Kirk Enterprises, Really Right Stuff, Arca-Swiss, Markins, and others.


Installation Instructions —

1. Remove the factory foot from the lens. Use the enclosed hex key to remove all four small mounting screws on the underside of the lens foot (Fig. 1).

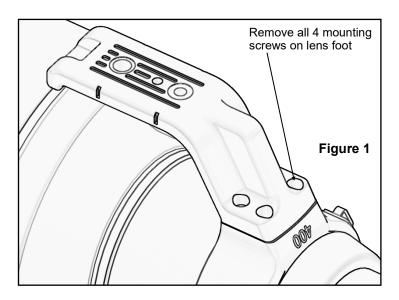
2. Attach the AP-601 plate to the lens using the four enclosed M4 x 14mm screws (Fig. 2).

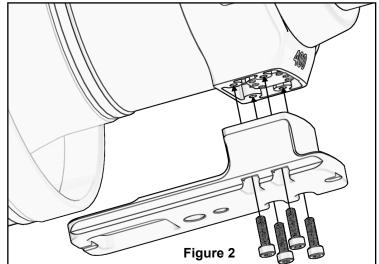
3. Drive the screw in until you first meet resistance, then turn it about 30° farther to establish appropriate, but not excessive, torque. Do not over tighten; it is possible to shear the head off the fastener with the hex key included.

4. Install safety stop screws as shown on page 2 (Fig. 3). Safety stop screws are not required, however they keep your lens and camera secure when using a compatible QR clamp.

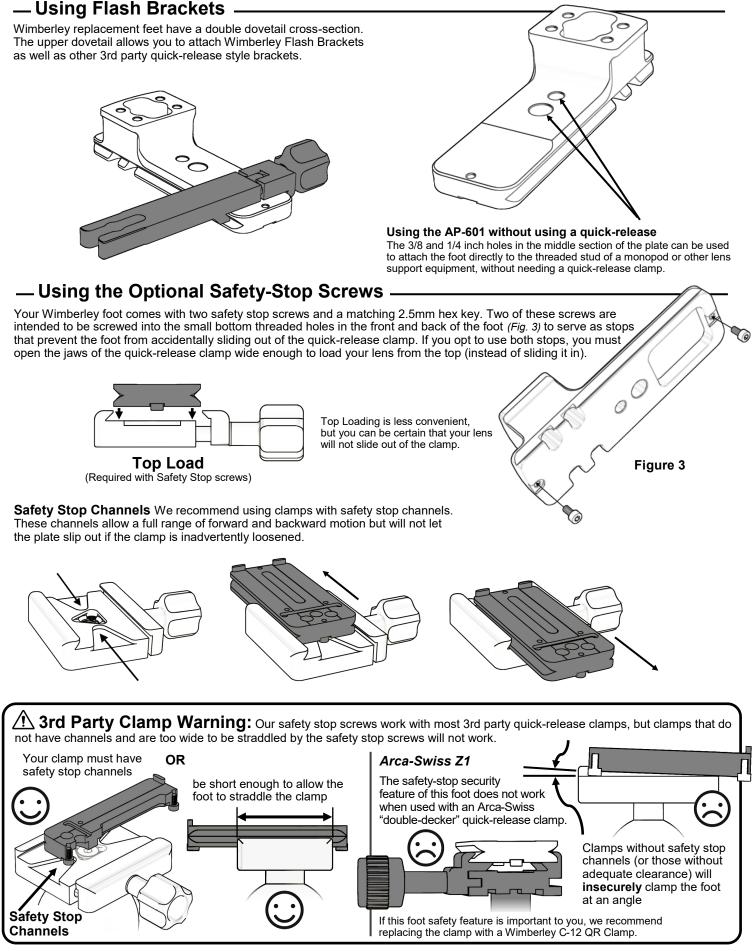


10 Year Warranty – See www.tripodhead.com/warranty.cfm for complete details





Instructions continued on back >>



Thank you for your interest in Wimberley products. If you have any questions or comments please feel free to contact us.