- About the AP-607 —

The **AP-607** Replacement Foot fits the 100-500 RF f/4.5 Canon lenses and serves three main purposes:

- 1. Added Stiffness over the factory tripod mounting foot connected to a lens plate, reducing flex and vibration.
- 2. Functions as the Arca-Swiss style quick-release plate for your lens.
- 3. Creates a more ideal geometry for using your lens on the Wimberley Sidemount Head and Sidekick, allowing the lens to balance optimally.

Wimberley lens plates are compatible with Arca-Swiss style quick-release clamps such as those made by Wimberley, Kirk Enterprises, Really Right Stuff, Arca-Swiss, Markins, and others.

- Installation Instructions —

- **1. Attach the AP-607 plate** to the lens using the enclosed 1/4-20 screw (Fig. 1).
- 2. Drive the screw in until you first meet resistance, then turn it about 30° farther to establish appropriate, but not excessive, torque. **Do not over tighten**; it is possible to shear the head off the fastener with the hex key included.
- **4. Install safety stop screws** as shown on page 2 (Fig. 3). Safety stop screws are not required, however they keep your lens and camera secure when using a compatible QR clamp.



100-500 RF f/4.5-7.1 IS





Weight: 1.95 oz

Product Dimensions (L x W x H): 4.0" x 1.5" x 0.4" Materials: Anodized 6061 Aluminum, Stainless Steel

Package Contents:

• Arca-Swiss Style QR Plate: AP-607 Replacement Foot (Qty 1)

• Mounting Screw: 1/4-20 x 7/16"L Flat Head Socket Cap Screw (Qty 1)

• Safety Stop Screws: M3 x 3mm Socket Head Cap Screw (Qty 2)

• Hex Key: 5/32 (Qty 1)

• Hex Key: 2.5mm (Qty 1)

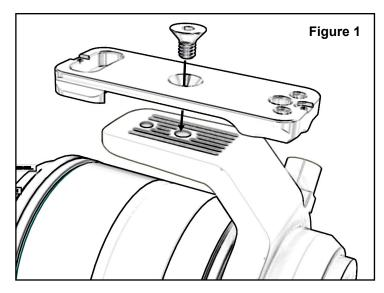
Made in USA

Wimberley, Inc. 1750 Broadway St Charlottesville, VA 22902 USA Phone: 1-434-529-8385

Toll Free: 1-888-665-2746 (USA & Canada)

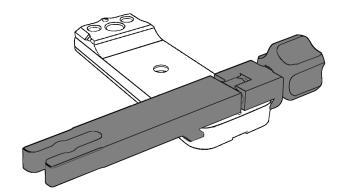
A www.tripodhead.com info@tripodhead.com

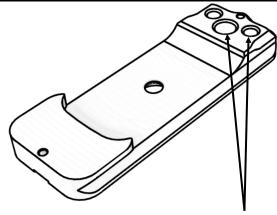
10 Year Warranty - See www.tripodhead.com/warranty.cfm for complete details



- Using Flash Brackets -

Wimberley replacement feet have a double dovetail cross-section. The upper dovetail allows you to attach Wimberley Flash Brackets as well as other 3rd party quick-release style brackets.



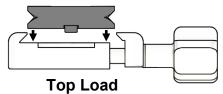


Using the AP-607 without using a quick-release

The 3/8 and 1/4 inch holes in the middle section of the plate can be used to attach the foot directly to the threaded stud of a monopod or other lens support equipment, without needing a quick-release clamp.

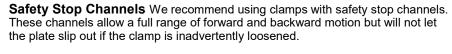
— Using the Optional Safety-Stop Screws -

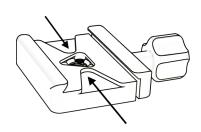
Your Wimberley foot comes with two safety stop screws and a matching 2.5mm hex key. Two of these screws are intended to be screwed into the small bottom threaded holes in the front and back of the foot (*Fig. 3*) to serve as stops that prevent the foot from accidentally sliding out of the quick-release clamp. If you opt to use both stops, you must open the jaws of the quick-release clamp wide enough to load your lens from the top (instead of sliding it in).

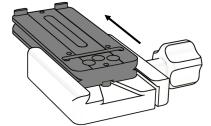


(Required with Safety Stop screws)

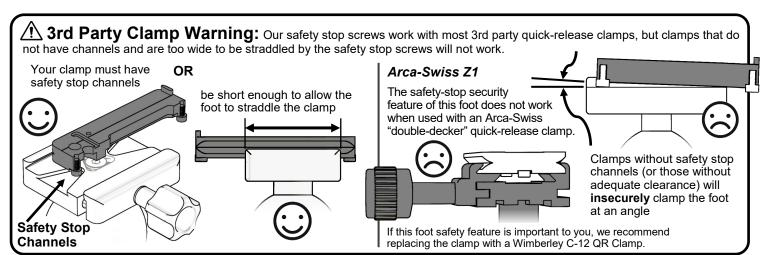
Top Loading is less convenient, but you can be certain that your lens will not slide out of the clamp.











Thank you for your interest in Wimberley products. If you have any questions or comments please feel free to contact us.